Intrinsic Charter High School 2022 Report



9th Grade Enrollment



first-time 9th graders enrolled in Intrinsic Charter in 2021–2022.

In which community areas do Intrinsic Charter's 2021–2022 9th graders live?

Community Area	Number of 9th Graders	Percentage of 9th Graders
Belmont Cragin	87	45%
Portage Park	29	15%
Hermosa	26	13%
Avondale	8	4%
Austin	8	4%
Other	12	7%

9th Grade On-Track



of 2021–2022 first-time 9th graders at Intrinsic Charter were on-track to graduate from high school in 4 years. A student is considered on-track to graduate at the end of their ninth-grade year if they have:

- Completed 5 course credits and
- Failed no more than 1 semester of a core course in their first year of high school

How do I use this dataset?

This report provides a snapshot of what 6 important milestones on the path to college completion look like for students at Intrinsic Charter. The report can be a starting place to ask deeper questions about Intrinsic Charter's data using the To&Through Online Milestones Tool like:

- What are the current milestone rates? How do these rates differ for different student groups?
- How have trends in these milestones changed overtime? What historical context and factors may have affected these rates?
- What additional context about student experiences can help me better understand these milestone rates?

Take a deeper dive into the data at https://toandthrough.uchicago.edu/tool/

How has the 9th Grade On-Track rate for students at Intrinsic Charter changed over time?

This graph did not show enough recent data and has been disabled.

This happens when, in two or more of the most recent five years, data was not available or there were fewer than 10 students in a group.

High School Graduation




of 2018–2019 first-time 9th graders at Intrinsic Charter graduated high school by spring of 2022.

What colleges are 2018–2019 Intrinsic Charter graduates able to access based on GPA and ACT scores?

0% graduated with Selective College Access 0% graduated with Somewhat Selective College Access 0% graduated with Two-Year College Access 91% graduated with unavailable college access data 9% did not graduate

How has the High School Graduation rate for students at Intrinsic Charter changed over time?



- Intrinsic Charter High School Graduation - CPS High School Graduation



College Enrollment

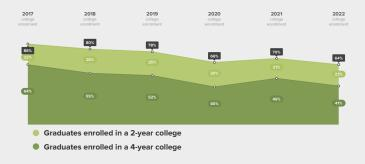


of 2022 high school graduates from Intrinsic Charter enrolled in college in fall of 2022.

In which colleges did 2022 Intrinsic Charter graduates enroll?

	Graduates Enrolled	URM Grad Rate	Institutional Grad Rate	Institution Type
City Colleges of Chicago-Wilbur Wright College	19	23%	29%	2 year
University of Illinois at Chicago	14	53%	62%	4 year
University of Illinois at Urbana-Champaign	10	75%	85%	4 year
Elmhurst College	6	62%	68%	4 year
Triton College	6	20%	23%	2 year

How has the College Enrollment rate for students at **Intrinsic Charter changed over time?**



College Persistence



of 2020 immediate enrollees from Intrinsic Charter were enrolled in the fall of 2021.

Where are 2020 Intrinsic Charter graduates after 4 semesters?


2-year enrollees Intrinsic Charter

0% transferred to 4-year college 41% remained in a 2-year college 59% did not persist

4-year enrollees 2020 Immediate Enrollees from 2020 Immediate Enrollees from Intrinsic Charter

44% remained in a 4-year college 6% transferred to a 2-year college 49% did not persist

How has the College Persistence rate for students at Intrinsic Charter changed over time?



- Intrinsic Charter Persisted for all students CPS Persisted for all students

College Completion



of 2016 immediate enrollees from Intrinsic Charter completed a degree or credential by spring of 2022.

What credentials did 2016 Intrinsic Charter graduates complete and how did college completion at Intrinsic Charter compare to completion across CPS?

College Completion by College Completion by

2022 2016 Immediate Enrollees from 2016 Immediate Enrollees from

Intrinsic Charter

2022

CPS 38% completed bachelor's degree

10% completed associate degree or

certificate 52% did not complete college

How has the College Completion rate for students at Intrinsic Charter changed over time?

This graph did not show enough recent data and has been disabled.

This happens when, in two or more of the most recent five years, data was not available or there were fewer than 10 students in a group.