Alcott Humanities HS High School 2022 Report



9th Grade Enrollment



first-time 9th graders enrolled in Alcott Humanities HS in 2021–2022.

In which community areas do Alcott Humanities HS's 2021–2022 9th graders live?

Community Area	Number of 9th Graders	Percentage of 9th Graders
Avondale	23	18%
Logan Square	16	12%
Belmont Cragin	10	8%
Austin	9	7%
Humboldt Park	8	6%
Other	25	27%

How do I use this dataset?

This report provides a snapshot of what 6 important milestones on the path to college completion look like for students at Alcott Humanities HS. The report can be a starting place to ask deeper questions about Alcott Humanities HS's data using the To&Through Online Milestones Tool like:

- What are the current milestone rates? How do these rates differ for different student groups?
- How have trends in these milestones changed overtime? What historical context and factors may have affected these rates?
- What additional context about student experiences can help me better understand these milestone rates?

Take a deeper dive into the data at https://toandthrough.uchicago.edu/tool/

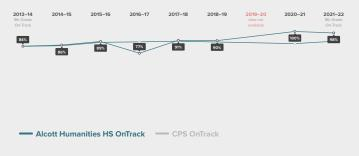
9th Grade On-Track



of 2021–2022 first-time 9th graders at Alcott Humanities HS were on-track to graduate from high school in 4 years. A student is considered on-track to graduate at the end of their ninth-grade year if they have:

- Completed 5 course credits and
- Failed no more than 1 semester of a core course in their first year of high school

How has the 9th Grade On-Track rate for students at Alcott Humanities HS changed over time?



High School Graduation



of 2018–2019 first-time 9th graders at Alcott Humanities HS graduated high school by spring of 2022.

What colleges are 2018–2019 Alcott Humanities HS graduates able to access based on GPA and ACT scores?

28% graduated with Selective College Access
31% graduated with Somewhat Selective College Access
31% graduated with Two-Year College Access
0% graduated with unavailable college access data
9% did not graduate

How has the High School Graduation rate for students at Alcott Humanities HS changed over time?



Alcott Humanities HS High School Graduation — CPS High School Graduation

College Enrollment

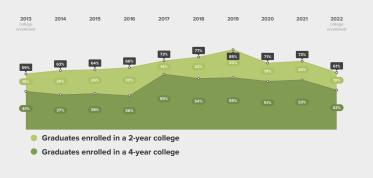


of 2022 high school graduates from Alcott Humanities HS enrolled in college in fall of 2022.

In which colleges did 2022 Alcott **Humanities HS graduates enroll?**

	Graduat Enrolled	Grad	Institutional Grad Rate	Institution Type
City Colleges of Chicago-Wilbur Wright College	7	23%	29%	2 year
Northeastern Illinois University	5	16%	21%	4 year

How has the College Enrollment rate for students at Alcott **Humanities HS changed over time?**



College Persistence



of 2020 immediate enrollees from Alcott Humanities HS were enrolled in the fall of 2021.

Where are 2020 Alcott Humanities HS graduates after 4 semesters?

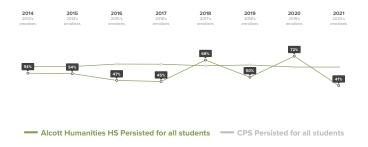
2-year enrollees 2020 Immediate Enrollees from 2020 Immediate Enrollees from Alcott Humanities HS

0% transferred to 4-year college 29% remained in a 2-year college 71% did not persist

4-year enrollees Alcott Humanities HS

46% remained in a 4-year college 0% transferred to a 2-year college 54% did not persist

How has the College Persistence rate for students at Alcott **Humanities HS changed over time?**



College Completion



of 2016 immediate enrollees from Alcott Humanities HS completed a degree or credential by spring of 2022.

What credentials did 2016 Alcott Humanities HS graduates complete and how did college completion at Alcott Humanities HS compare to completion across CPS?

College Completion by 2022

2016 Immediate Enrollees from 2016 Immediate Enrollees from Alcott Humanities HS

24% completed bachelor's degree 18% completed associate degree or certificate

58% did not complete college

College Completion by 2022

CPS

38% completed bachelor's degree 10% completed associate degree or certificate

52% did not complete college

How has the College Completion rate for students at Alcott **Humanities HS changed over time?**

