# **Clemente High School 2022 Report**



# **9th Grade Enrollment**



first-time 9th graders enrolled in Clemente in 2021–2022.

# In which community areas do Clemente's 2021–2022 9th graders live?

Community Area	Number of 9th Graders	Percentage of 9th Graders
Humboldt Park	50	26%
West Town	42	22%
Logan Square	34	18%
Austin	14	7%
North Lawndale	11	6%
Other	20	12%

## **9th Grade On-Track**



of 2021–2022 first-time 9th graders at Clemente were ontrack to graduate from high school in 4 years.

#### A student is considered on-track to graduate at the end of their ninth-grade year if they have:

- Completed 5 course credits and
- Failed no more than 1 semester of a core course in their first year of high school


#### How do I use this dataset?

This report provides a snapshot of what 6 important milestones on the path to college completion look like for students at Clemente. The report can be a starting place to ask deeper questions about Clemente's data using the To&Through Online Milestones Tool like:

- What are the current milestone rates? How do these rates differ for different student groups?
- How have trends in these milestones changed overtime? What historical context and factors may have affected these rates?
- What additional context about student experiences can help me better understand these milestone rates?

Take a deeper dive into the data at https://toandthrough.uchicago.edu/tool/

# How has the 9th Grade On-Track rate for students at Clemente changed over time?



**High School Graduation** 




of 2018–2019 first-time 9th graders at Clemente graduated high school by spring of 2022.

# What colleges are 2018–2019 Clemente graduates able to access based on GPA and ACT scores?

12% graduated with Selective College Access
35% graduated with Somewhat Selective College Access
29% graduated with Two-Year College Access
1% graduated with unavailable college access data
23% did not graduate

#### How has the High School Graduation rate for students at Clemente changed over time?



- Clemente High School Graduation - CPS High School Graduation



# **College Enrollment**

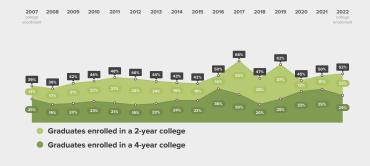


of 2022 high school graduates from Clemente enrolled in college in fall of 2022.

In which colleges	did	2022	Clemente	
graduates enroll?				

	Graduates Enrolled	URM Grad Rate	Institutional Grad Rate	Institution Type			
City Colleges of Chicago-Malcolm X College	12	21%	21%	2 year			
Northeastern Illinois University	8	16%	21%	4 year			
City Colleges of Chicago-Harry S Truman College	5	22%	25%	2 year			
City Colleges of Chicago-Wilbur Wright College	5	23%	29%	2 year			
In order to preserve students' anonymity, only colleges that enrolled at least 5 students from Clemente in 2022 are included in this table.							

How has the College Enrollment rate for students at **Clemente changed over time?** 



### **College Persistence**



of 2020 immediate enrollees from Clemente were enrolled in the fall of 2021.

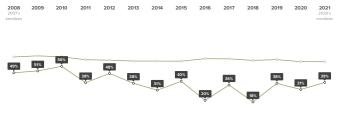
#### Where are 2020 Clemente graduates after 4 semesters?

2-year enrollees 4-vear enrollees 2020 Immediate Enrollees from 2020 Immediate Enrollees from Clemente Clemente

0% transferred to 4-year college 31% remained in a 2-year college 69% did not persist

39% remained in a 4-year college 2% transferred to a 2-year college 59% did not persist

How has the College Persistence rate for students at **Clemente changed over time?** 



Clemente Persisted for all students — CPS Persisted for all students

## **College Completion**



of 2016 immediate enrollees from Clemente completed a degree or credential by spring of 2022.

What credentials did 2016 Clemente graduates complete and how did college completion at Clemente compare to completion across CPS?

College Completion by 2022

- Clemente
- 12% completed bachelor's degree 5% completed associate degree or certificate

83% did not complete college

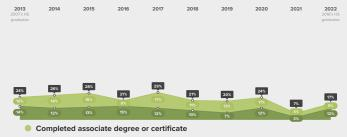
**College Completion by** 

2022 2016 Immediate Enrollees from 2016 Immediate Enrollees from CPS

> 38% completed bachelor's degree 10% completed associate degree or certificate

#### 52% did not complete college

#### How has the College Completion rate for students at **Clemente changed over time?**



Completed bachelor's degree