Chicago Agricultural High School 2022 Report



9th Grade Enrollment



first-time 9th graders enrolled in Chicago Agricultural in 2021–2022.

In which community areas do Chicago Agricultural's 2021–2022 9th graders live?

Community Area	Number of 9th Graders	Percentage of 9th Graders		
Mount Greenwood	61	30%		
Morgan Park	25	12%		
Ashburn	23	11%		
Beverly	22	11%		
Auburn Gresham	12	6%		
Other	20	12%		

How do I use this dataset?

This report provides a snapshot of what 6 important milestones on the path to college completion look like for students at Chicago Agricultural. The report can be a starting place to ask deeper questions about Chicago Agricultural's data using the To&Through Online Milestones Tool like:

- What are the current milestone rates? How do these rates differ for different student groups?
- How have trends in these milestones changed overtime? What historical context and factors may have affected these rates?
- What additional context about student experiences can help me better understand these milestone rates?

Take a deeper dive into the data at https://toandthrough.uchicago.edu/tool/

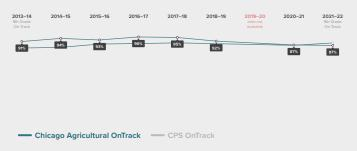
9th Grade On-Track



of 2021–2022 first-time 9th graders at Chicago Agricultural were on-track to graduate from high school in 4 years. A student is considered on-track to graduate at the end of their ninth-grade year if they have:

- Completed 5 course credits and
- Failed no more than 1 semester of a core course in their first year of high school

How has the 9th Grade On-Track rate for students at Chicago Agricultural changed over time?





High School Graduation




of 2018–2019 first-time 9th graders at Chicago Agricultural graduated high school by spring of 2022.

What colleges are 2018–2019 Chicago Agricultural graduates able to access based on GPA and ACT scores?

34% graduated with Selective College Access
23% graduated with Somewhat Selective College Access
19% graduated with Two-Year College Access
0% graduated with unavailable college access data
24% did not graduate

How has the High School Graduation rate for students at Chicago Agricultural changed over time?



— Chicago Agricultural High School Graduation — CPS High School Graduation

College Enrollment

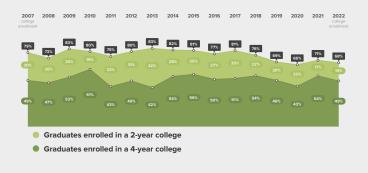


of 2022 high school graduates from Chicago Agricultural enrolled in college in fall of 2022.

In which colleges did 2022 Chicago Agricultural graduates enroll?

	Graduates Enrolled	URM Grad Rate	Institutional Grad Rate	Institution Type
City Colleges of Chicago-Richard J Daley College	12	24%	33%	2 year
Saint Xavier University	11	42%	52%	4 year
Moraine Valley Community College	7	27%	34%	2 year
University of Illinois at Urbana-Champaign	7	75%	85%	4 year
Illinois State University	6	51%	67%	4 year

How has the College Enrollment rate for students at Chicago Agricultural changed over time?



College Persistence



of 2020 immediate enrollees from Chicago Agricultural were enrolled in the fall of 2021.

Where are 2020 Chicago Agricultural graduates after 4 semesters?

2-year enrollees Chicago Agricultural

6% transferred to 4-year college 39% remained in a 2-year college

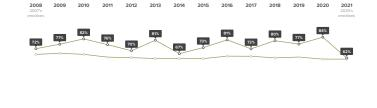
55% did not persist

4-year enrollees

2020 Immediate Enrollees from 2020 Immediate Enrollees from Chicago Agricultural

> 69% remained in a 4-year college 2% transferred to a 2-year college 29% did not persist

How has the College Persistence rate for students at Chicago Agricultural changed over time?



Chicago Agricultural Persisted for all students
CPS Persisted for all students

College Completion



of 2016 immediate enrollees from Chicago Agricultural completed a degree or credential by spring of 2022.

What credentials did 2016 Chicago Agricultural graduates complete and how did college completion at Chicago Agricultural compare to completion across CPS?

College Completion by 2022

Chicago Agricultural 50% completed bachelor's degree

8% completed associate degree or

43% did not complete college

College Completion by 2022

2016 Immediate Enrollees from 2016 Immediate Enrollees from CPS

> 38% completed bachelor's degree 10% completed associate degree or

52% did not complete college

How has the College Completion rate for students at Chicago Agricultural changed over time?

