# Von Steuben High School 2022 Report



#### 9th Grade Enrollment



first-time 9th graders enrolled in Von Steuben in 2021–2022.

# In which community areas do Von Steuben's 2021–2022 9th graders live?

Community Area	Number of 9th Graders	Percentage of 9th Graders
West Ridge	94	21%
Albany Park	67	15%
Irving Park	53	12%
North Park	30	7%
Belmont Cragin	27	6%
Other	154	36%

#### How do I use this dataset?

This report provides a snapshot of what 6 important milestones on the path to college completion look like for students at Von Steuben. The report can be a starting place to ask deeper questions about Von Steuben's data using the To&Through Online Milestones Tool like:

- What are the current milestone rates? How do these rates differ for different student groups?
- How have trends in these milestones changed overtime? What historical context and factors may have affected these rates?
- What additional context about student experiences can help me better understand these milestone rates?

Take a deeper dive into the data at <a href="https://toandthrough.uchicago.edu/tool/">https://toandthrough.uchicago.edu/tool/</a>

### 9th Grade On-Track



of 2021–2022 first-time 9th graders at Von Steuben were ontrack to graduate from high school in 4 years. A student is considered on-track to graduate at the end of their ninth-grade year if they have:

- Completed 5 course credits and
- Failed no more than 1 semester of a core course in their first year of high school

# How has the 9th Grade On-Track rate for students at Von Steuben changed over time?



# **High School Graduation**




of 2018–2019 first-time 9th graders at Von Steuben graduated high school by spring of 2022.

# What colleges are 2018–2019 Von Steuben graduates able to access based on GPA and ACT scores?

51% graduated with Selective College Access
25% graduated with Somewhat Selective College Access
19% graduated with Two-Year College Access
0% graduated with unavailable college access data
5% did not graduate

# How has the High School Graduation rate for students at Von Steuben changed over time?



Von Steuben High School Graduation
CPS High School Graduation

## **College Enrollment**

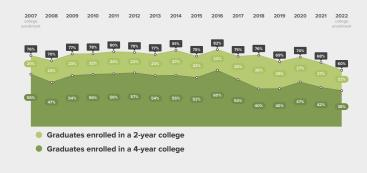


of 2022 high school graduates from Von Steuben enrolled in college in fall of 2022.

#### In which colleges did 2022 Von Steuben graduates enroll?

	Graduates Enrolled	URM Grad Rate	Institutional Grad Rate	Institution Type
City Colleges of Chicago-Wilbur Wright College	57	23%	29%	2 year
University of Illinois at Chicago	38	53%	62%	4 year
University of Illinois at Urbana-Champaign	13	75%	85%	4 year
Northeastern Illinois University	11	16%	21%	4 year
Northern Illinois University	11	39%	51%	4 year

#### How has the College Enrollment rate for students at Von Steuben changed over time?



## **College Persistence**



of 2020 immediate enrollees from Von Steuben were enrolled in the fall of 2021.

#### Where are 2020 Von Steuben graduates after 4 semesters?

2-year enrollees 2020 Immediate Enrollees from 2020 Immediate Enrollees from Von Steuben


1% transferred to 4-year college 59% remained in a 2-year college

40% did not persist

4-year enrollees Von Steuben

79% remained in a 4-year college 4% transferred to a 2-year college 16% did not persist

#### How has the College Persistence rate for students at Von Steuben changed over time?



Von Steuben Persisted for all students
— CPS Persisted for all students

## **College Completion**



of 2016 immediate enrollees from Von Steuben completed a degree or credential by spring of 2022.

What credentials did 2016 Von Steuben graduates complete and how did college completion at Von Steuben compare to completion across CPS?

#### College Completion by 2022

Von Steuben 53% completed bachelor's degree

12% completed associate degree or certificate

35% did not complete college

#### **College Completion by** 2022

2016 Immediate Enrollees from 2016 Immediate Enrollees from CPS

> 38% completed bachelor's degree 10% completed associate degree or certificate

52% did not complete college

#### How has the College Completion rate for students at Von Steuben changed over time?

