Gage Park Community Area 2023 Report



9th Grade Enrollment



first-time 9th graders from Gage Park enrolled in a CPS high school in 2022–2023.

In which high schools do Gage Park's 2022–2023 9th graders enroll?

High School	Number of 9th Graders	Percentage of 9th Graders	High School Type
Solorio	209	28%	Neighborhood High School
Curie	107	15%	Neighborhood High School
Kelly	78	11%	Neighborhood High School
Noble St - Mansueto HS	56	8%	Charter High School
ACERO - Victoria Soto	49	7%	Charter High School
Other	235	32%	

How do I use this dataset?

This report provides a snapshot of what 5 important milestones on the path to college completion look like for students from Gage Park. The report can be a starting place to ask deeper questions about Gage Park's data using the To&Through Online Milestones Tool like:

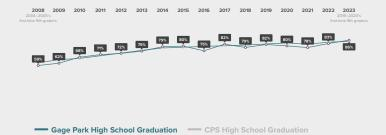
- What are the current milestone rates? How do these rates differ for different student groups?
- How have trends in these milestones changed overtime? What historical context and factors may have affected these rates?
- What additional context about student experiences can help me better understand these milestone rates?

Take a deeper dive into the data at https://toandthrough.uchicago.edu/tool/

High School Graduation



of 2019–2020 first-time 9th graders from Gage Park graduated high school by spring of 2023. How has the High School Graduation rate for students from Gage Park changed over time?





College Enrollment

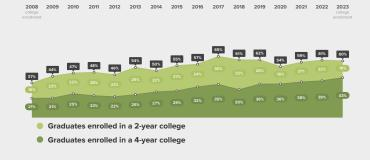


of 2023 high school graduates from Gage Park enrolled in college in fall of 2023.

In which colleges did 2023 CPS graduates from Gage Park enroll?

	Graduates Enrolled	URM Grad Rate	Institutional Grad Rate	Institution Type
University of Illinois at Chicago	63	53%	62%	4 year
City Colleges of Chicago-Richard J Daley College	37	23%	30%	2 year
Saint Xavier University	29	47%	53%	4 year
City Colleges of Chicago-Malcolm X College	26	18%	19%	2 year
National Louis University	24	31%	31%	4 year

How has the College Enrollment rate for students from Gage Park changed over time?



College Persistence



of 2022 immediate enrollees from Gage Park were enrolled in the fall of 2023.

Where are 2022 CPS graduates from Gage Park after 4 semesters?


2-year enrollees 2022 Immediate Enrollees from 2022 Immediate Enrollees from Gage Park Gage Park

1% transferred to 4-year college 57% remained in a 2-year college 42% did not persist

4-year enrollees

61% remained in a 4-year college 9% transferred to a 2-year college 30% did not persist

How has the College Persistence rate for students from Gage Park changed over time?



- Gage Park Persisted for all students - CPS Persisted for all students

College Completion



of 2017 immediate enrollees from Gage Park completed a degree or credential by spring of 2023.

What credentials did 2017 CPS graduates from Gage Park complete and how did college completion from Gage Park compare to completion across CPS?

College Completion by 2023

- 2017 Immediate Enrollees from 2017 Immediate Enrollees from Gage Park 34% completed bachelor's degree
- 17% completed associate degree or certificate 49% did not complete college

36% completed bachelor's degree certificate

College Completion by 2023

CPS

10% completed associate degree or

53% did not complete college

How has the College Completion rate for students from Gage Park changed over time?

